Original Research paper

New Golden Red Sodium Calcium Silicate Glasses

¹Wang Cheng-Yu, ²Wun Nuan-Xin, ³Ge Yi, ⁴Tang Hua-Juan and ⁵Wang Paul W

¹School of Textile and Materials Engineering, Dalian Polytechnic University, Dalian, 116034, China
²Dandong Glass Products Factory, Dandong, 118001, China
³Liaoyang Twin Craft Factory, Liaoyang, 110000, China
⁴Dalian Casamotion Art Glass Co., Ltd Dalian 1103083, China
⁵Department of Physics, Bradley University, Peoria, IL 61625, USA

Article history Received: 23-10-2018 Revised: 08-01-2019 Accepted: 09-02-2019

Corresponding Author: Wang Paul W, Department of Physics, Bradley University, Peoria IL, USA Email: pwang@bradley.edu **Abstract:** Traditional golden red glasses were based on K_2O -PbO-SiO₂ composition system. In this paper, we reported new golden red glasses based on Na₂O-CaO-SiO₂ system without SnO₂ and PbO in them. By using a spectrophotometer and chromamter color difference meter, it was found that the new glasses had similar optical properties to the traditional ones. The diameter of the gold particles in new glasses is around 40 nm determined by scanning electron microscope. The surface plasmon resonance created by the absorption of visible light emits golden red color. The benefits of using new golden red sodium calcium silicate glasses are the reductions of gold amount, cost and lead pollution to the environment.

Keywords: New Soda Lime Based Golden Red Glasses, Low Gold Content, Without Lead and Tin, No Lead Pollution

Introduction

(1929) Tammannn and Schrader studied systematically how gold composition in glasses modified the colors of glasses in 1920s. First, gold ions were introduced in the glass, gold ions then reduced to atomic gold, through the nucleation process the gold crystals grew to a certain size. When visible light is incident on the gold particles a group of electrons resonantly oscillates on the surfaces of gold particles at a certain frequency, i.e. a certain incident wavelength of light was absorbed by electrons in the gold particles, then those oscillating electrons so called surface plasmons (de Aberasturi et al., 2015), emitted light at the same frequency of the color. Tammann and Schrader (1929) found out the colors of the glasses were correlated to the sizes of the gold particles. Golden red glasses showed rosy red so they were also called golden red jams.

Usually K₂O-PbO-SiO₂ system was used for the basic composition of the golden red glasses (Weyl, 1999; Rooksby, 1932; Scholes, 1974; Morey, 1954). Compared K₂O-PbO-SiO₂ system to Na₂O-CaO-SiO₂ system glasses, gold has a higher solubility in PbO contained glasses. Gold was also easier to be nucleated during heating in PbO contained golden red K₂O-PbO-SiO₂ system glasses. Volf (1984) reported red color was obtained by adding only 0.01 to 0.02% gold in glasses. The gold content in high lead contained golden red glasses could reach 0.1% reported by Rooksby (1932)

and Morey (1954). Volf (1984) found that golden red color could be seen in Na₂O-CaO-SiO₂ based glasses with only 0.02-0.06% gold in them. However, in order to increase the solubility of gold in glasses at low temperature and to prevent the precipitation of gold when viscosity of glasses is low, protect agent of 0.5-1.0% SnO₂ had to add in Na₂O-CaO-SiO₂ glasses. Volf (1984) reported that the amount of SnO₂ was twice of that of gold in his Na₂O-CaO-SiO₂ glasses.

There are advantages to use K_2O -PbO-SiO₂ as base glass system for golden red glasses; however, lead is not only poisonous to humans but also pollutes the environment. Johnson (1997) reported that lead will be banned in glasses in Europe, hence, it is a must to find an alternative way to manufacture golden red glasses.

In this paper, Na₂O-CaO-SiO₂ was used as the basic golden red glass system. Less gold amount, no SnO₂ and no PbO were used in our new golden red glasses. It was found that the second time heat treatment to enhance the color is not necessary compared to the traditional fabrication of K_2O -PbO-SiO₂ based golden red glasses. The properties and fabrication of the new golden red glasses were studied and reported.

Experiments

The advantages of using Na_2O -CaO-SiO₂ as a base glass system are it easily melts due to high alkali concentration and the hardening speed is slow due to low CaO concentration. Therefore, the glass system is suitable to fabricate complex shaped products by



© 2019 Wang Cheng-Yu, Wun Nuan-Xin, Ge Yi, Tang Hua-Juan and Wang Paul W. This open access article is distributed under a Creative Commons Attribution (CC-BY) 3.0 license.

blowing or pressing due to its broad range of glass formation temperature. In Table 1, the compositions of new and traditional golden red glass systems were listed in mass percentage. According to the composition, the material ratios were calculated and listed in Table 2.

The sample preparation started with 99.9% pure gold nugget dissolving in aqua regia to obtain AuCl₃ solution, then the solution was mixed with quartz sand. Since the amount of gold is so small, a second mixture was done by adding the solution with quartz sand to other raw materials in order to have more uniform distribution of gold in the mixture. Usually As_2O_3 is used in lead glass as refining agent, but compound of As_2O_3 and Sb_2O_3 is used in sodium calcium silicate glasses as a refining agent. Compound refining agent containing As_2O_3 and Sb_2O_3 and Sb_2O_3 also enhances the solubility of gold in sodium calcium silicate glasses.

Sample materials were uniformly mixed according to the composition ratios listed in Table 2, put into the ceramic crucible, then heat was applied until it melted. Later mixed raw materials were added at temperature between 1450 and 1470°C, the refining agent was then added at temperature between 1550 and 1580°C, sample then cooled down and finally the glasses were formed at temperature between 1150 and 1200°C. The observed heating temperature as a function of time during the sample heat treatment was shown in Fig. 1. It is clear seen in Fig. 1 that once the raw materials were added the recorded temperature dropped. The shape of the final glass products could be formed in many different ways such as blowing, pressing, molding in transparent container then blowing, or forming by an non-container mold off-hand process.

Table 1: The compositions of traditional and new golden red glasses in mass percentage

Tuble 10 The compositions of auditional and new Solden red Stables in mass percentage										
	SiO_2	B_2O_3	CaO	Pb_3O_4	BaO	Na ₂ O	K_2O	SnO_2	F	Au
Traditional golden red glasses K ₂ O-PbO-SiO ₂ base system	56.22	2.58	0	25.20	2.41	3.11	9.22	1.20	0	0.06
New golden red glasses Na ₂ O-CaO-SiO ₂ base system	76.92	1.12	3.05	0	0	18.56	0	0	0.34	0.01

Table 2: The raw material ratios used in traditional and new golden red glasses Ouartz refining H₃BO BaCO₃ NaNO K₂CO SnO CaF₂ Sb₂O CaCO: Pb₃O₄ Na₂CO₃ sand Au agent Traditional golden 2.31 100 8.9 0 53.18 7.1 0 8.09 2.31 0 0.06 0 red glasses K₂O-PbO-SiO₂ base system 100 3.5 5 0 0 38 3.5 0 0 0.54 0.03 0 0.75 New golden red glasses Na₂O-CaO-SiO₂ base system

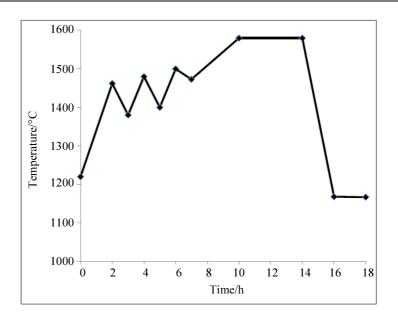


Fig. 1: The sample process temperature as a function of time curve

The gold red color was obtained at the glass forming temperature in new golden red glasses. The annealing of the new glasses was performed at temperature between 530 and 540°C. It was found that the golden red color was already obtained at the glass forming temperature. However, the golden red color in traditional K_2O -PbO-SiO₂ base glasses could only be obtained by two heat treatments, i.e., annealing and later heating treatment; one is at temperature between 530 and 540°C and the other is at temperature between 570 and 600°C. The golden red color appeared only after the second heat treatment, i.e., so called striking.

Annealed new golden red glasses were investigated (1) by using JSM 6460LV Scanning Electron Microscope to determine the size of the gold nanocrystal, (2) by using METASH UL-8000 spectrophotometer to study the transmission curve, (3) by using Data Color 7000A chromameter to measure the coordination in color purity chromaticity diagram, main wavelength, color purity and total transmission and (4) finally by using ISO 7991:1987 method to determine the average thermal expansion coefficient of new golden red glasses.

Results and Discussion

Melts of golden red sodium calcium silicate materials were pressed in glass plates then polished to 2 mm thick pieces after annealing. The typical transmittance curve of the sample measured by the optical spectrophotometer was shown in Fig. 2 in which a was obtained from new

golden red glasses and *b* was from PbO content traditional golden red glasses.

The main absorption peak of new golden red glasses located at ca. 540 nm was narrower. However, in the traditional glasses the main peak is around 580 nm and broader which was similar to the properties of SnO_2 contained Na₂O-CaO-SiO₂ glass reported by Volf (1984) as shown in Fig. 3. The top row letters in Fig. 3 indicate colors: v for violet, b for blue, g for green, y for yellow, or for orange and r for red.

By using the color difference meter and standard light source C, the positions of new and traditional golden red glasses in ICE chromaticity diagram were shown in Fig. 4 in which s represented new and p was for traditional glasses. Two coordinates were very close and almost at the same position in the ICE chromaticity diagram. New glasses had 20.31% color purity, 34.28% total transmittance and the main wavelength was 640 nm. The traditional glasses had 21.50% color purity, 38.45% total transmittance and the main wavelength is longer than 640 nm. Color purity and transmittance were higher in traditional than in new glasses.

Other properties such as density, index of refraction, linear thermal expansion coefficient and softening temperature of new and traditional glasses were listed in Table 3. Since traditional golden red glass contained more PbO (25.2%) hence its density and index of refraction were higher but their linear thermal expansion coefficient and softening temperature were lower than those in new glass.

Table 3: The property comparison between new and traditional golden red glasses

Property	New golden red glasses Na ₂ O-CaO-SiO ₂ base system	Traditional new golden red glasses K ₂ O-PbO-SiO ₂ base system
Density (g/cm ³)	2.52	2.980
Index of refraction	1.50	1.562
Linear thermal expansion coefficient ($\times 10^{-7}$ /°C) (20-250°C)	105	102.000
Softening temperature (°C)	695	678.000

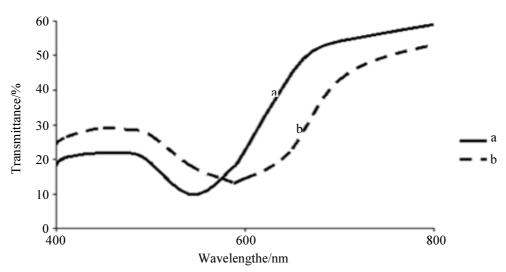


Fig. 2: Transmission spectra of golden red glass in which (a) new golden red glass and (b) PbO content golden red glass

Wang Cheng-Yu *et al.* / International Journal of Structural Glass and Advanced Materials Research 2019, Volume 3: 15.20 DOI: 10.3844/sgamrsp.2019.15.20

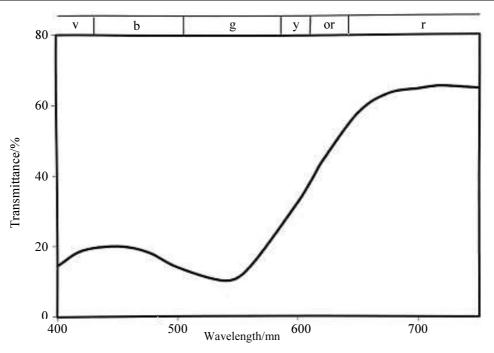


Fig. 3: Curves of spectral transmission of $Na_2O.CaO^{-}6SiO_2$ glass colored by addition Au

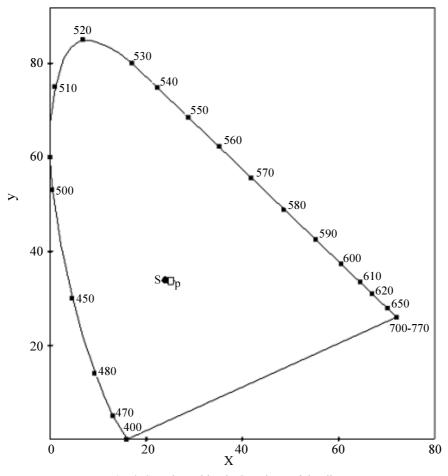


Fig. 4: Sample position in CIE chromaticity diagram




Fig. 5: Sizes and shapes of gold nanoparticles examined by SEM

The mass of gold content in the raw materials of new glass is about 83% less than in the old glass as shown in Table 1. Consequently, the cost reduction of fabrication new glasses is about 83% less than traditional ones just by considering the reduction of gold used in the new glasses. Because of the low gold content, the gold still dissolved in the glass without adding SnO_2 . However, CaF_2 did add into the raw materials to initiate gold nucleation process and to enhance the formation of the gold nanocrystals. The size of the nanoparticles was about 40 nm determined by the Scanning Electron Microscope (SEM). The sizes and shapes of the nanoparticles examined by SEM were shown in Fig. 5.

From the Tammann's report (Tammannn and Schrader, 1929), color of the gold particle is related to its size; colorless for 5 nm or less gold particles, pink for 10 nm, purple red for $10 \sim 20$ nm and dark purple red for the $20 \sim 50$ nm gold particles. Our result, ~ 40 nm size of gold nanoparticles in new glasses was dark purple by vision which is consistent to Tammann's results (Tammannn and Schrader, 1929).

Conclusion

New Na₂O-CaO-SiO₂ based golden red glasses without PbO and SnO₂ and containing only 0.01% gold in mass percentage were fabricated and reported. Compared to traditional golden red glasses, the mass of gold in new glasses was 83% reduced. None SnO₂ and none PbO were used in new glasses hence the impact of the environmental pollution was greatly reduced. Moreover, steady golden red color in the new glass could be obtained only by annealing once compared to both annealing and heating processes in traditional glass in order to striking the golden red color. With the advantage of reduction of gold amount, significantly minimizing the environmental pollution impact and one step of the thermal process to obtain the golden red color, the new glasses are promising future golden red glasses.

Acknowledgement

Wang P.W. and Wang C.Y. acknowledge the support of this research from Bradley University and Dalian Polytechnic University.

Funding Information

The authors acknowledge the funding received from the institutes each author works at.

Author's Contributions

Wang Cheng-Yu: Was the project leader of this research, designed the experimental scheme, guided further experiments based on the results and discussion.

Wun Nuan-Xin: Performed glass composition and batch experiments.

Ge Yi: Prepared materials and performed glass melting and forming experiments.

Tang Hua-Juan: Determined glass properties, data collection and analyses by various techniques.

Wang Paul W: Contributed mostly in discussion and publication of this manuscript.

Ethics

Authors ensured originality and quality of this collaborative research. Each author's significant contribution was evaluated and the names of authors were ordered accordingly.

References

de Aberasturi, D.J., A.B. Serrano-Montes and L.M. Liz-Marzán 2015. Modern applications of plasmonic nanoparticles: From energy to health Adv. Opt. Mater., 3: 602-17. Johnson, B., 1997. Glasrcknik Tidskrift, 529: 1-5.

- Morey, G.W., 1954. The Properties of Glasses, 2nd Edn., Reinhold, The University of Michigan, pp: 591.
- Rooksby, H.P., 1932. J. Soc. Glass. Tech., 16: 171.
- Scholes, S.R., 1974. Modern Glass Practice, 7th Edn., Cahness Publishing Co. pp: 321.
- Tammann, G. and H. Schrader, 1929. Ztschr Anorg. Allg. Chemie 184: 293.
- Volf, M.B., 1984. Chemical Approach to Glass, Published by Elsevier, pp: 494.
- Weyl, W.A., 1999. Coloured Glasses. Published by Society of Glass Tech.