Evaluation of the Effect of Various Biopesticides on the useful Arachno Entomofauna of the Apple Orchard in the Southeast of Kazakhstan

¹I. I. Temreshev, ¹B. K. Kopzhasarov, ¹Z. B. Beknazarova, ¹A. E. Koigeldina and ²A. S. Dzhanbatyrov

¹Limited Liability Company "Kazakh Scientific Research Institute of Plant Protection and Quarantine named after Zh. Zhiembayev", Kazakhstan ²Necommercial Joint Stock Company "Kazakh National Agrarian University", Kazakhstan

Article history Received: 30-07-2022 Revised: 22-10-2022 Accepted: 12-11-2022

Corresponding Author: Z.B. Beknazarova Limited Liability Company "Kazakh Scientific Research Institute of Plant Protection and Quarantine named after Zh. Zhiembayev", Kazakhstan Email: zibash_bek@mail.ru Abstract: Currently, Kazakhstan is actively researching the greening of the protection of apple orchards from lepidopteran pests. In this regard, biological preparations of various origins were tested. The aim was to study their impact on useful non-target arachno entomofauna (entomophagous insects and pollinators). During the research, both classical methods used in entomology and plant protection, and original modifications were used. In the south-east of Kazakhstan, in the agrobiocenosis of an apple orchard, an assessment of the effects of biological preparations was carried out: Phytoverm ® K.E. (aversectin C, a natural mixture of four avermectins B1a, A1a, A2a, B2a, produced by Streptomyces avermitilis microorganisms), Greene Gold, 0.3% by weight (admiration), Entolek Planteco K ® (Akanthomyces lecanii), and Lepidocide ® S.K. (Bacillus thuringiensis var. kurstaki) on entomophagous insects of harmful lepidoptera and pollinators. The greatest decrease in the number of indicator species was observed in the variants with azadirachtin and avermectin. It is concluded that when these bioinsecticides are used together with entomophagous insects and pollinators, it is necessary to draw up and apply special step-by-step schemes with a time interval between the treatment with a biological product and the release of entomophagous insects or pollinators in summer. It is also desirable to study these drugs in more detail in terms of their prolonged action, not only on entomophagous insects and pollinators but also on soilforming agents, in the conditions of Kazakhstan. Biological preparations based on Bacillus thuringiensis and Akanthomyces lecanii had almost no negative effect on the number of entomophagous insects and pollinators. When choosing biologics for use against harmful lepidoptera in apple orchards in the south-east of Kazakhstan, it is advisable to focus on these bioinsecticides as having a more sparing effect for non-target arachno entomofauna.

Keywords: Biological Preparation, Azadirachtin, Avermectin, Akanthomyces lecanii, Bacillus thuringiensis

Introduction

The orchard ecosystem is considered to be the most stable among the existing agrocenoses. It presents more than 400 species of harmful insects and ticks and about 1,000 species of related trophic entomophagous insects. Some of them, under favorable conditions, can significantly limit the number of pests (Evlakhova and Shvetsova, 1965; Statkevych and Drozda, 2020). In the untreated garden, the diversity of macroinvertebrate taxa was much higher (by 40% or more) than in the garden where chemical treatments are carried out, on which some taxa practically fall out. It was noted that insect species listed in the red book of the Republic of Kazakhstan and the red book of the Almaty region (*Phyllorgerius jacobsoni* Oshapin, 1913, *Zicrona caerulea* (Linnaeus, 1758), *Arma custos* (Fabricius, 1794), *Coranus subapterus* (De Geer, 1773), *Stethorus punctillum* Weise, 1885, *Callisthenes elegans* Kirsch, 1859), and particularly effective species of entomophagous insects (*Nabis ferus*



(Linnaeus, 1758), *Mastrus ridens* Horstmann, 2009, *Cubocephalus anatorius* (Gravenhorst, 1829) and some others), are found only in an uncultivated garden (Temreshev *et al.*, 2017).

Currently, several methods are being used to control apple pests: Mechanical, agrotechnical, chemical, and biological. Mechanical and agrotechnical methods are rather preventive in nature. In the case of a strong spread of pests, it becomes necessary to use chemical means of protection-various pesticides from the class of pyrethroids, organophosphates, neonicotinoids, etc. However, the chemical method has numerous disadvantages that force one to seek a way out in the form of dose reduction, etc., (Walker et al., 2017; Román et al., 2022). An alternative to the chemical method of control is the use of biological preparations based on entomopathogenic organisms (viruses, bacteria, fungi, protozoa, and nematodes). Since some of them can affect various types of arthropods, including useful ones, it is necessary to conduct a preliminary assessment of their effect on the beneficial entomofauna of agrobiocenosis. In world practice, the assessment of the impact of widely used biological preparations on pollinators and entomophagous insects, and the possibility of their joint use in the production of organic products has been repeatedly highlighted in the works of researchers from around the world and continues to be relevant (Mahefarisoa et al., 2021; Presa-Parra et al., 2021; Erler et al., 2022). Currently, in Kazakhstan, the List of pesticides allowed for use on the territory of the Republic of Kazakhstan (State Inspection Committee in the Agroindustrial complex, 2020) includes 21 names of biological preparations, of which only 8 have been registered against pests of apple trees and green spaces. Of these, the impact assessment on the non-target fauna of entomophagous insects and pollinators was previously carried out only for the drug AkKobelek (Temreshev et al., 2018a; 2018b). The need for such studies is also justified, in addition to preserving the biodiversity of non-target species, by the commercial interests of agricultural producers. Currently, in Kazakhstan, most of them are forced to purchase entomophagous insects and pollinators (for example, bumblebees), for the production of organic products, abroad. Thus, the losses of beneficial insects due to the negative effects of untested biological products when they are used together turn into financial losses for farmers in the currency spent on their acquisition.

We chose four biological preparations for testing-Phytoverm ® K.E. (aversectin C, a natural mixture of four avermectins B1a, A1a, A2a, and B2a, produced by *Streptomyces avermitilis* microorganisms), Greene Gold, 0.3% by weight (admiration), Entolek Planteco K ® (*Akanthomyces lecanii*), and Lepidocide ® S.K. (*Bacillus thuringiensis var. kurstaki*) with various components as an active ingredient. Preparations based on these components are actively used in world practice for pest control. In addition, they are waste products of various organisms (*S. overdetails*-actinomycete; azadirachtin-a plant extract from the Neem tree, or Indian *Azadirachta indica*; *A. lecanii*-ascomycete fungus; *B. thuringiensis*gram-positive, spore-forming soil bacterium). Based on the different origins of the components, one can assume a different nature of their impact on the non-target arachno entomofauna. This was the reason for the choice of these biological preparations.

The study aimed to study the effect of biological pesticides of various origins on useful non-target arachno entomofauna (entomophagous insects and pollinators).

Materials and Methods

Studies to assess the effect of biological insecticides on the non-target fauna of arthropods-entomophagous insects of harmful lepidoptera and pollinators of apple trees were conducted on 23 June 4 July 2021 in the south-east of Kazakhstan (Almaty region, Karasay district, vicinity of the village of Kairat, farm "Olzhas", N 43°09'32.6", E 76°33'33.8"; 898.75 m above sea level). The station is hilly foothills with small ravines. The soil is foothill dark brown. The variety of apple trees on which the tests were carried out is "Aport", the age of the trees is 15-20 years. The block diagram of the research design is presented in Fig. 1.

As indicator species, we selected widespread entomophagous insects and pollinators with well-known biology and ecological features that were often found at monitoring sites. The indicator species of arthropods are shown in Figs. 2 to 15 made by the authors in 2021. 4 species of spiders from 4 families with different ecologies were taken from arachnids: Araniella cucurbitina Clerck, 1757, Araneidae (Fig. 2, ambush predator weaving open classical trap nets), Phylloneta impressa Koch, 1881 (Fig. 3, ambush predator weaving hidden dome-shaped trap nets), Theridiidae, Spiracme striatipes Koch, 1870, Thomisidae (Fig. 4, ambush predator that does not weave fishing nets), and Pardosa agrestis Westring, 1861, Lycosidae (Fig. 5, active running predator). Of insects-2 species of hemiptera (Hemiptera) -Nabis ferus Linnaeus, 1758, Nabidae (Fig. 6, predator of the grass tier) and Xylocoris cursitans Fallen, 1807, Anthocoridae (Fig. 7, predator of the tree-shrub tier); 2 species of coleoptera (Coleoptera)-Pterostichus nigrita Paykull, 1790. Carabidae (Fig. 8, a secretive, active predator) and Coccinella septempunctata Linnaeus, 1758 and Linnaeus, 1758, Coccinellidae (Fig. 9, open-living active predator); Hymenoptera-Itoplectis 4 species of tunetana Schmiedeknecht, 1914 (Fig. 10, caterpillar parasite), Ichneumonidae, single bee Halictus quadricinctus Fabricius, 1776 (Fig. 11, pollinator, nests in the ground), Halictidae and the solitary bee Megachile rotundata

Fabricius, 1787 (Fig. 12, pollinator, nests in empty plant stems and wood), Megachilidae and *Lasius niger* Linnaeus, 1758 ant (Fig. 13, predator with a mixed diet of aphids and nectar), Formicidae; 2 species of diptera-*Scathophaga stercoraria* Linnaeus, 1758 (Fig. 14, active predator), Scathophagidae and babbler *Sphaerophoria scripta* Linnaeus, 1875 (Fig. 15, aphid entomophagous insects and pollinator), Syrphidae.

The collection of the material was carried out by mowing with a standard entomological net with a diameter of 30 cm, with a handle length of 1 m. The mowing of 25 strokes of the net in 5 repetitions was taken as a unit of accounting. The mowing evenly covered both the lower and upper tiers of the vegetation cover. The materials of each repetition were folded separately into plastic stains with cotton wool soaked with ethyl acetate or jars with 70% ethyl alcohol. Each collection was provided with an appropriate label to identify the material (with information about the conditions of material collection). After brewing the objects, the material was placed on paper mattresses with a label for subsequent inhouse processing and storage in laboratory conditions.

Also, soil traps of the original modification were used to carry out records of terrestrial fauna-cut plastic bottles with a volume of 0.25-1 liters, dug into the soil at an equal distance from each other (Temreshev *et al.*, 2016). The materials collected in this way, after drying, were laid out on entomological mattresses or fixed in 70% ethyl alcohol. The records were carried out on the day before treatment (0) and on the 3^{rd} , 5^{th} , 7^{th} , 9^{th} , and 14^{th} days after treatment.

In addition, visual accounting, photographing, and manual collection of arthropods were used on vegetation, trunks, and branches of apple trees, in hunting belts, under bark, and in various shelters (stones, pieces of trees, mown hay, etc.).

The treatment of experimental plots with biological preparations was carried out on 29.06.2021 with a mounted garden sprayer "Agrola Art 1000 I"-P 161/2 ("Agrola", Poland). The size of plots for each preparation was 0.25 hectares (50 m x 50 m), with 10 apple trees on each. The effect of biological preparations Phytoverm ® K.E. (emulsion concentrate, aversectin C, a natural mixture of four avermectins B1a, A1a, A2a, B2a, produced by Streptomyces avermectilis microorganisms, Pharmbiomed, Russia), Lepidocide ® S.K. (suspension concentrate of the spore-crystal complex Bacillus thuringiensis var. kurstaki, biological activity BA 3000 suspension concentrate, EA/mg. according to Sibbiopharm, Russia), Green Gold, 0.3% by weight (azadirachtin, oil emulsion, 0.3%, Shynzhan Ruihyn Biotechnology Company, China) and Entolek Planteco K ® (strain of the entomopathogenic fungus Akanthomyces lecanii (=Lecanicillium lecanii), a titer of at least 2 billion spores/mL, "Biopreparat", Russia) for different types of entomophagous insects and pollinators of apple trees.

The rate of consumption of biological preparations was 1.3 L/ha for Phytoverm ® CE, 2 L/ha for Lepidocide ® SC, 0.45-0.75 L/ha for Greene Gold, 0.3% wt. e. and 0.2 L/ha for Entolek Planteco K ®.

The water used for the treatments had a pH = 7-8, i.e., a slightly alkaline reaction. The chloride content in the water was 78.16-93.56 mg/L, which did not exceed the current GOST-350 mg/L. Thus, the water had no negative properties that interfere with the normal activity of microorganisms and active substances, which were the active basis of biological products. The territory of the garden is used for eco-tourism, so it has not previously been treated with chemical insecticides.

The Microsoft Excel 2013 program was used to plot the number of indicator arthropod species. Statistical processing was carried out using the program R.

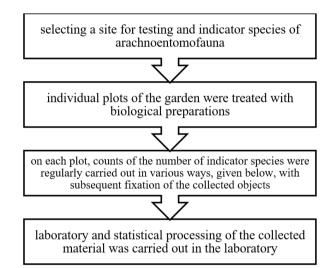


Fig. 1: Research design



Fig. 2: Araniella cucurbitina

I. I. Temreshev *et al.* / OnLine Journal of Biological Sciences 2023, 23 (1): 1.16 DOI: 10.3844/ojbsci.2023.1.16



Fig. 3: Phylloneta impressa



Fig. 4. Spiracme striatipes



Fig. 5: Pardosa agrestis



Fig. 6: Nabis ferus



Fig. 7: Xylocoris cursitans



Fig. 8: Pterostichus nigrita



Fig. 9: Coccinella septempunctata



Fig. 10: Itoplectis tunetana

I. I. Temreshev *et al.* / OnLine Journal of Biological Sciences 2023, 23 (1): 1.16 DOI: 10.3844/ojbsci.2023.1.16



Fig. 11: Halictus quadricinctus



Fig. 12: Megachile rotundata



Fig. 13: Lasius niger



Fig. 14: Scathophaga stercoraria



Fig. 15: Sphaerophoria scripta

Results

For the entire time of the accounting, 8720 arthropod specimens belonging to 14 families and 5 orders from 2 classes-arachnids (Aranei) and insects (Insecta) were taken into account. The following results were obtained on the dynamics of the number of indicator species of spiders and insects in the areas treated with biological preparations. On the 3rd-5th day after treatment, the number of Araniella cucurbitina and Phylloneta impressa spiders decreased quite sharply on the sites treated with Phytoverm ® CE and Greene Gold bipreparations, 0.3% by weight (Fig. 16A-B). Then there was a gradual increase, but none of the species reached the initial level until the 14th accounting days. The most noticeable was the decrease in the number of A. cucurbitina. In areas treated with Entolek Planteco K ® and Lepidocide ®. The decrease in the number of SC was quite insignificant, and its complete recovery

occurred within 1 week after treatment, especially in the variant with the drug Lepidocide ® SC (Fig. 16C-D).

As for other indicator spider species *Spiracme striatipes* and *Pardosa agrestis*, the situation was similar. A sharp and prolonged decline in the number of both species was also recorded in the plots treated with Phytoverm ® CE and Greene Gold bipreparations (Fig. 17A-B). Whereas in the plots with Entolec Planteco K ® and Lepidocide ® However, the fluctuations in the number were very small (Fig. 17C-D).

Predatory hemiptera *Nabis ferus* and *Xylocoris cursitans*, as well as spiders, reacted approximately equally to treatments with biological preparations (Fig. 18A-D). The population recovery of *X. cursitans* was faster than *N. ferus*.

Coleoptera insects-ground beetle *Pterostichus nigrita* and ladybug *Coccinella septempunctata*-generally corresponded to the above trends in the abundance of other entomophagous insects. The exception was that on almost all sites treated with insecticides, the number of *P. nigrita* on the 14th day even exceeded the initial one (Fig. 19A-D). The ladybug *C. septempunctata*, showed sharper fluctuations in numbers, especially in the variant with the drug Greene Gold, 0.3% by weight.

The indicator species of entomophagous hymenopterathe rider *Itoplectis tunetana* and the black garden ant *Lasius* *niger* on the 7-9th day after a sharp drop completely restored their numbers. The more mobile and numerous garden ant, living in large colonies, and powerful to hide from the effects of drugs in its underground nests, recovered faster than the rider, in all variants (Fig. 20A-D). As in the previous species, the decrease in the number of both types of entomophagous insects on biopesticides treated with Phytoverm ® CE and Greene Gold, 0.3% wt. e. The number of sites was significantly higher than in the areas treated with Entolec Planteco K ® and Lepidocide ® SC.

Indicator species of hymenoptera-pollinators *Halictus quadricinctus* and *Megachile rotundata* also reacted more strongly to treatment with Phytoverm ® CE and Greene Gold, 0.3% by weight, than Entolek Planteco K ® and Lepidocide ® SC (Fig. 21A-D).

Representatives of diptera entomophagous insects-*Scathophaga stercoraria* and *Sphaerophoria scripta* reacted rather poorly to treatments, except variants with the preparations Greene Gold, 0.3% wt. e. and Phytoverm ® CE (Fig. 22, 11-12). Their number decreased slightly throughout the entire observation period. But, like the previous groups, diptera reacted more strongly to treatment with the above drugs than Entolec Planteco K ® and Lepidocide ® SK. Here, the factor of the effect of drugs on the larvae of these flies, especially on *S. scripta* aphids living openly in colonies, could play a role.

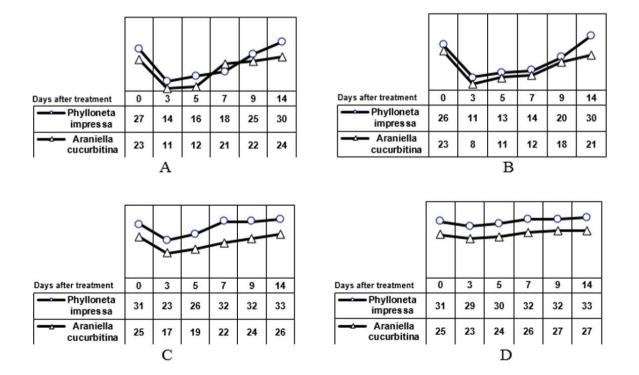


Fig. 16: Dynamics of the number of indicator spider species Araniella cucurbitina and Phylloneta impressa in areas treated with bipreparations: A-Phytoverm ® CE; B-Greene Gold, 0.3% wt. e.; C-Entolek Planteco K ®; D-Lepidocide ® SK

I. I. Temreshev *et al.* / OnLine Journal of Biological Sciences 2023, 23 (1): 1.16 DOI: 10.3844/ojbsci.2023.1.16

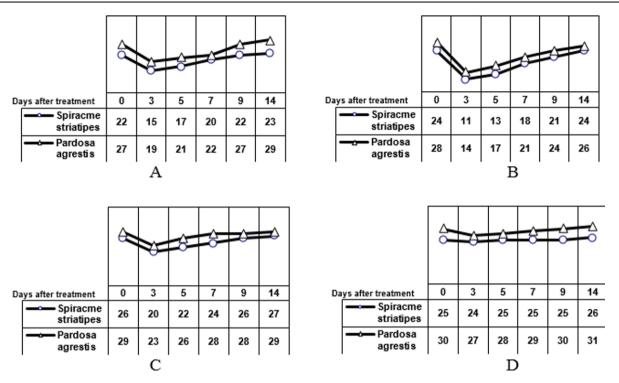


Fig. 17: Dynamics of the number of indicator spider species *Spiracme striatipes* and *Pardosa agrestis* in areas treated with bi-preparations: A-Phytoverm ® CE; B-Greene Gold, 0.3% wt. e.; C-Entolek Planteco K ®; D-Lepidocide ® SK

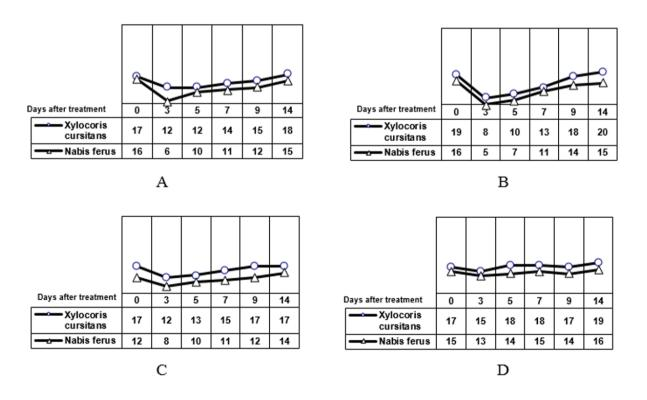


Fig. 18: Dynamics of the number of indicator species of hemiptera *Nabis ferus* and *Xylocoris cursitans* in areas treated with bi-preparations: A-Phytoverm ® CE; B-Greene Gold, 0.3% wt. e.; C-Entolek Planteco K ®; D-Lepidocide ® SK

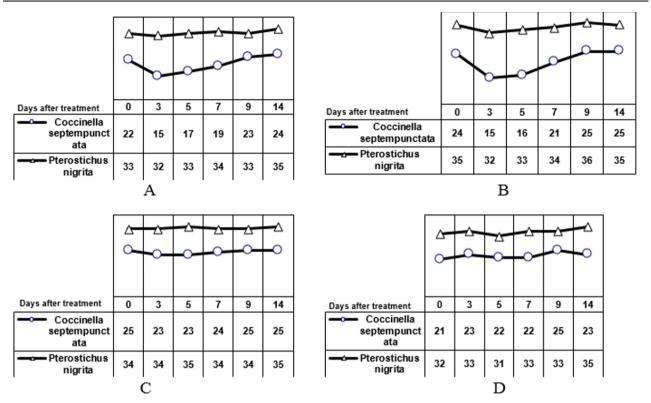
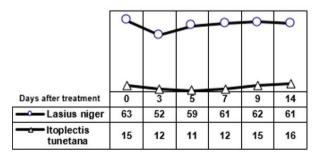
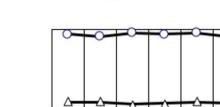


Fig. 19: Dynamics of the number of indicator species of coleoptera *Pterostichus nigrita* and *Coccinella septempunctata* in areas treated with bi-preparations: A-Phytoverm ® CE; B-Greene Gold, 0.3% wt. e.; C-Entolek Planteco K ®; D-Lepidocide ® SK

Days after treatment	٩		0	0	0	-
	<u> </u>	-	5	<u>\</u> 7	_∆ 9	_∆ 14
Lasius niger	65	31	52	64	65	63
tunetana	17	11	15	17	18	21

	٩	6	~	~	0	0
Days after treatment	0	ş	슝	4	<u>∆</u> 9	14
	67	25	29	34	52	61
	16	10	10	12	15	17





в

	Δ	Δ		~		
Days after treatment	0	3	5	7	9	14
	66	64	67	66	67	64
tunetana	15	15	13	14	15	14

Fig. 20:Dynamics of the number of indicator species of entomophagous hymenoptera *Itoplectis tunetana* and *Lasius niger* in areas treated with bi-preparations: A-Phytoverm ® CE; B-Greene Gold, 0.3% wt. e.; C-Entolek Planteco K ®; D-Lepidocide ® SK

I. I. Temreshev *et al.* / OnLine Journal of Biological Sciences 2023, 23 (1): 1.16 DOI: 10.3844/ojbsci.2023.1.16

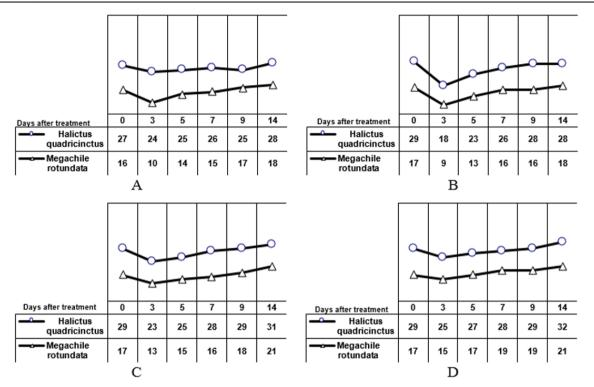


Fig. 21: Dynamics of the number of indicator species of hymenoptera-pollinators *Halictus quadricinctus* and *Megachile rotundata* in areas treated with bi-preparations: A-Phytoverm ® CE; B-Greene Gold, 0.3% wt. e.; C-Entolek Planteco K ®; D-Lepidocide ® SK

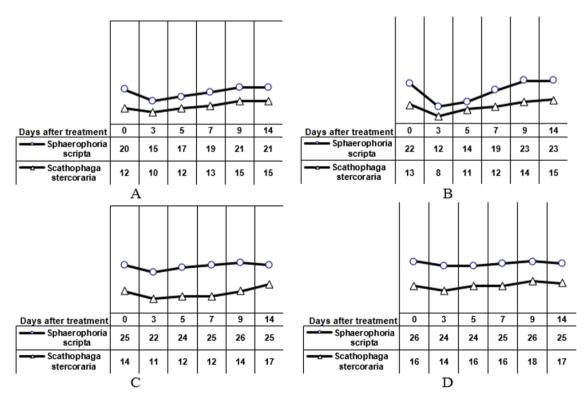


Fig. 22: Dynamics of the number of indicator species of diptera *Scathophaga stercoraria* and *Sphaerophoria scripta* in areas treated with bi-preparations: A-Phytoverm ® CE; B-Greene Gold, 0.3% wt. e.; C-Entolek Planteco K ®; D-Lepidocide ® SC

Discussion

As can be seen from the data we obtained, all the tested bioinsecticides and biorational preparations had different effects on indicator species of entomophagous insects and pollinators.

Green Gold (Azadirachtin)

The most noticeable was the decrease in the number of A. cucurbitina. This is due to its lifestyle-this spider is an ambush predator, weaving open classic fishing nets. That is, when carrying out treatments, there is a greater chance that drops of the drug will fall on spiders. In addition, with an open lifestyle, the probability of surviving is less, since there is more opportunity to get under the mechanical influence during processing. It was noted that the number of the wolf spider P. agrestis recovered faster-these arachnids are quite mobile and have more opportunities to migrate from the treated areas and then populate the deserted territories after the end of the drug. Crab spiders S. striatipes are slower due to their lifestyle, so their numbers recovered more slowly. The active substance of this drug is azadirachtin extracted from the fruits and seeds of the neem tree (Azadirachta indica). The main property of azadirachtin is its effect as an antifidant - an organic substance produced by the plant itself, for the destruction of insects that eat it. In our experiments, the negative effect of the drug was traced, especially for species weaving permanent fishing nets (A. cucurbitina and P. impressa). In experiments with the spider Oxyopes lineatus Koch, 1847, azadirachtin had a small lethal effect on it and reduced the level of predation (Košulič et al., 2018; Allahvaisi et al., 2021). For the spider Philodromus cespitum Walckenaer, 1802, there was a decrease in the predation risk response and an effect on mating behavior in contact with azadirachtin residues (Nawrocka, 2008; Sentenská et al., 2021). There is information about a decrease in the activity as a predator of the entomophagous bug Cyrtorhinus lividipennis Reuter, 1885 under the action of this substance (Wei et al., 2019). Two species of predatory beetles (Coleoptera) reacted differently to the treatment of Green Gold, 0.3% by weight. There is information that another species of ground beetles-Anchomenus dorsalis Pontoppidan, 1763 also did not suffer when treated with azadirachtin (Marohasy and Forster, 1991). In addition, after treatment with the drug, she lost her food base-aphids and other colonial hemiptera-phytophages, and the beetles were forced to leave the sites in search of food. According to available information, in laboratory experiments, C. septempunctata imagos did not show increased mortality or decreased fertility compared to the untreated control, but larval metamorphosis was interrupted, pupal death and the appearance of imagos with deformed wings were observed (Oswald, 1989; Kaethner, 1990; Mitchell et al., 2004). According to other information, azadirachtin treatment in the field caused complete infertility or decreased oviposition in the imago of this beetle species, and also contributed to the complete death of larvae within 10 days (Banken and Stark, 1998). Among useful hymenoptera (Hymenoptera) with different lifestyles, a different reaction was also observed. Its negative effect was also observed on riders Trichogramma spp., and many other species of parasitoids (Solis et al., 2004; Raguraman and Kannan, 2014; Dono et al., 2020). The black garden ant L. niger is a social insect, very numerous, mobile enough, and able to hide for a while in its underground nests from the effects of drugs. The death of ants from the action of azadirachtin, for example, leafcutters Atta spp., Oecophylla smaragdina Fabricius, 1775 and Acromyrmex subterraneus Trout, 1893, is reported in many works (Amaral et al., 2019; Presa-Parra et al., 2021; Selvam and Nalini, 2021). According to the List of pesticides in the Republic of Kazakhstan (State Inspection Committee in the Agro-industrial complex, 2020), Greene Gold, 0.3% belongs to class P-4. That is, after its application, it is necessary to limit the summer of bees to 6-12 h. But since the flight of solitary wild bees, unlike the domestic honey bee, cannot be artificially limited, they are more susceptible to the influence of the drug. Moreover, it has a stronger effect on the alfalfa bee-leaf cutters M. rotundata. Due to its biology, this species lives in the hollow stems of plants, and nests right on the territory of the garden, so it stays in the processing zone for a longer time. The H. quadricinctus bee lives in earthen burrows in open areas of soil outside the experimental garden, and its stay in the treated area is thus less. According to available information, when treated with 1% neem seed extract, the number of coriander pollinators decreased 1 day after application (Singh et al., 2010). Azadirachtin is known to have a negative effect on bumblebees Bombus terrestris Linnaeus, 1758 even at concentrations 50 times lower than the recommended levels used by farmers. In the laboratory, males of the colony did not hatch from larvae fed with recommended levels of pesticide, and even at concentrations 50 times lower, the hatched males were deformed and significantly smaller compared to the untreated colony (Barbosa et al., 2015; van Dyke et al., 2018). There are similar data on the honey bee Apis mellifera Linnaeus, 1758, in which the drug, in addition to the above symptoms, caused a decrease in appetite, movement speed, premature and abnormal pigmentation on the oral apparatus, and other appendages of the pre-pupae (Xavier et al., 2015). In females of the ruthless bee Partamona helleri (Friese, 1900), azadirachtin led to a decrease in fertility and survival, a decrease in size, and caused body development disorders (Bernardes et al., 2018). Thus, our results and the available international information demonstrate the potential acute toxicity of azadirachtin, and indicates the importance of assessing the risks of side effects of biopesticides, often

advertised as harmless to the environment, on nontarget organisms such as pollinators. Entomophagous insects from the order Diptera (S. stercoraria and S. scripta) also reacted negatively, although less strongly than other indicator species, to treatment with this drug. There is information that the larvae of the fly are syrphids Episyrphus balteatus De Geer, 1776 die en masse when treated with a drug based on azadirachtin (Schauer, 1985), and the number of imago syrphides Eupeodes fumipennis Thomson, 1869 decreases sharply after treatments (Fernandez et al., 1992; Lowery and Isman, 1996). There was a strong decrease in the yield of imago syrphids from larvae collected on peach trees treated with neem extract (Eisenlohr et al., 1992). There is also a report of a decrease in the number of predatory diptera (Cecidomyiidae) in the field after the use of 1% neem seed extract and neem oil (Lowery and Isman, 1996).

Phytoverm (Avermectins)

Less strong, but also noticeable, was the effect of the biopesticide Phytoverm ® CE, especially in the first days after the treatment. Its active substances, avermectins, are known for their toxicity to arachnids-spider mites, as well as predatory mites and ixod mites (Temreshev et al., 2018a; Temreshev et al., 2019). The mortality of the spider Pardosa pseudoannulata Bösenberg and Strand, 1906 from abamectin was 17.78%, and that of the spider Oxyopes javanus Thorell, 1887 was 14.01% (Islam and Das, 2017). Previously, in our laboratory experiments, the avermectin-based drug Actarophyte had a strong effect on the cruciferous bedbug Eurydema ornata Linnaeus, 1758 (Temreshev et al., 2018b). Tests conducted in the field on potatoes showed that the drug Phytoverm ® CE at a dose of 0.4 L/ha has a toxic effect on the larval stages of predatory bedbugs, so on the 7th day the survival rate of larvae of P. maculiventris I-II age decreased sharply, P. bioculatus - was 0%. The imagos of predatory bedbugs were less sensitive to the action of the drug: The survival rate of P. maculiventris reached 81.8%, P. bioculatus-90.9% (Agas'eva et al., 2019). As in the case of azadirachtin, two species of predatory beetles (Coleoptera) reacted differently to treatment with ivermectin. According to available information, the mortality rate from this substance for the Asian ladybug Harmonia axyridis (Pallas, 1773) was similar to our data -33.3%, according to another it was 14.66% (Islam and Das, 2017). According to Russian scientists, the drug Fitoverm ® CE at a dose of 1.3 L/ha did not affect the viability of imago of ladybirds C. sangvinea and H. axyridis (survival rate was 85.0 and 87.7%, respectively). The older larvae of both species were resistant to the drug, and the younger larvae of C. sanguinea completely died on the 7th day. After the eggs were processed, the larvae hatched, and then their complete (100%) death occurred with 100% survival in the control (Agas'eva et al., 2019). According to available information, avermectin (MK-0234) showed minimal adverse effects for the parasitoids Pteromalus puparum Linnaeus, 1758 and Cotesia orobenae Forbes, 1883 (Kok et al., 1996). According to another, avermectins are recommended in the USA as a means of combating the fire ant Solenopsis invicta Buren, 1972, which leads to infertility of its females and the gradual extinction of the colony (Drees and Vinson, 1993). Thus, their prolonged effect on entomophagous hymenoptera should be studied in more detail, and carefully evaluated when planning joint use. There is evidence that the remnants of avermectin were slightly toxic (<20% mortality) for the honey bee A. mellifera, as well as several species of predators and parasitoids within a day after application and often within a few hours after application. Low toxicity was associated with a short halflife. However, in more recent literature sources it is noted that abamectin causes digestive disorders in honey bees, affecting the health and viability of the colony, and ivermectin causes long-term memory disorders (May et al., 2015; Aljedani, 2017; Domatskaya et al., 2018). Acute oral toxicity of abamectin for B. terrestris bumblebees was revealed (Marletto et al., 2003). Currently, new methods for assessing the effects of various pesticides are being actively discussed and developed, including avermectins, on pollinators, due to the shortcomings of the existing risk assessment system (EFSA, 2013; Mahefarisoa et al., 2021). In several sources, they are already classified as high-risk drugs for bees and other pollinators (Mahefarisoa et al., 2021). According to literature data, avermectins cause increased adult mortality, developmental delay, and abnormalities, larval death, decreased mating attempts, and fertility in diptera from different families: Musca domestica Linnaeus, 1758, Musca nevilli Kleynhans, 1987, Musca vetustissima (Walker, 2017), Haematobia irritans (Linnaeus, 1758) (Muscidae), Neomvia cornicina Brauer and Bergenstamm, 1893, Lucilia cuprina (Wiedemann, 1830) (Calliphoridae) and S. stercoraria (Scatophagidae).

The active substance of the Entolek Planteco K \circledast is the fungus *A. lecanii*, the toxicity of which is known for some arachnids-various Phytophagous mites and predatory mite *Phytoseiulus persimilis* Athias-Henriot, 1957 (Zenkova *et al.*, 2020). According to available data, the mortality rate of the imago bug *Orius laevigatus* Fieber, 1860 when sprayed with Verticillin M (a biological preparation based on *A. lecanii*) was 22-61%, depending on the concentration of the drug. There was no toxic effect on bug larvae, and their combined use with Verticillin M is recommended (Mitina *et al.*, 2018). The number of ground beetle *P. nigrita* on the site treated with Entolek Planteco K ® to P. nigrita on the site treated with has not changed practically during the entire time of the records. A strong effect of Entolec Planteco K ® on the abscess beetle Lytta togata Fisher von Waldheim, 1844, is known (Temreshev et al., 2020). For the ladybug Cheilomenes sexmaculata Fabricius, 1781, the difference between the numbers in the experimental version with A. lecanii and the control was only 0.14%, and for the staphylin beetle Paederus sp.-4.54% (Winarsih and Asri, 2020). According to other data, A. lecanii can infect and cause the death of up to 50% of adult individuals of Ch. sexmaculata (Shinya et al., 2008; Hadi et al., 2020). There is evidence of the possibility of joint use of A. lecanii and the rider Encarsia formosa Gahan. 1924 (Stansly and Liu. 1997; Mitina et al., 2018; Gogi et al., 2021). According to available data, when sprayed with different types of entomopathogenic mushrooms of the bumblebee B. terrestris and the honey bee A. mellifera, the fungus A. *lecanii*, which is the active ingredient of this biological product, had the lowest negative effect of all of them (Akkoç et al., 2019; Erler et al., 2022). According to literature data, the preparation Verticillin M based on the fungus A. lecanii was slightly toxic for the predatory diptera Aphidoletes aphidimyza (Rondani, 1848) used in a biometode against aphids- 37.5% on day 3 and 57.5% on day 6 (Mitina et al., 2018).

Lepidocide [®] SC (Bacillus thuringiensis)

The toxicity of Bacillus thuringiensis-based preparations Lepidocide ® SC, 8, 6.45, 4 and 10% is known for some arachnids - various phytophagous mites (Panonychus citri (McGregor, 1916), Tetranychus urticae Koch, 1836, etc.) and predatory ticks (Phytoseiulus persimilis Athias-Henriot, 1957, Galendromus occidentalis (Nesbitt, 1951), etc.) (Zenkova et al., 2020). In our studies on the drug AkKobelek TM based on B. thuringiensis, its negative effect on spiders from different families (Araneidae, Salticidae, Lycosidae, Pisauridae, Therediidae and Thomisidae) was not noted (Temreshev et al., 2018a; 2018b). According to the results of research by Russian scientists, it was found that this drug is not toxic to predatory Miridae bugs (Dolzhenko et al., 2016). In our studies on the drug AkKobelek TM based on the strain of B. thuringiensis, its toxicity to predatory bugs from the families Nabidae, Reduviidae, and Anthocoridae was not observed (Temreshev et al., 2018a; 2018b). According to the results of research by Russian scientists, it was also found that this drug is nontoxic for coccinellides (Awasthi et al., 2013; Dolzhenko et al., 2016). Previously, in our studies on the drug AkKobelek TM based on the same strain of B. thuringiensis, its toxicity was not observed for coleoptera from different families-Carabidae, Staphilinidae, Histeridae, Cantharidae, and Coccinellidae (Temreshev et al., 2018a; 2018b). In our studies on the drug AkKobelek TM based on the same strain of *B. thuringiensis* as in Lepidocide ® SC, its toxicity to hymenoptera-riders and ants, as well as burrowing and folded-winged wasps was not observed (Temreshev et al., 2018a; 2018b). There is information that after treatment with this drug, the survival rate of the Habrobracon hebetor parasitoid population (Say, 1836) was 79.8%, and the yield of Aphidius colemani Viereck, 1912 rider from pupae was 38.2% (Agas'eva et al., 2019). According to the effect of preparations based on Bacillus thuringiensis var. kurstaki on pollinators there are data of a different nature. Some sources claim their safety for the bumblebee B. terrestris and the bee A. mellifera (WHO, 1999; Erler et al., 2022). Previously, in our studies on the drug AkKobelek TM based on this strain, its toxicity to pollinators was not observed (Temreshev et al., 2018a; 2018b). Other authors write about an increase in mortality, a decrease in nutritional activity, and physiological changes in the already mentioned species and the wax bee Apis cerana Fabricius, 1793 (WHO, 1999; Erler et al., 2022). Currently, new methods for assessing the effects of various pesticides are being actively discussed and developed, including those based on B. thuringiensis, on pollinators, due to the shortcomings of the existing risk assessment system (Steinigeweg et al., 2021). In our studies on the drug AkKobelek TM based on the strain of B. thuringiensis, its toxicity to diptera entomophagous insects-Syrphidae and Asilidae was not observed (Temreshev et al., 2018a; 2018b). In general, it is known that a large number of families of diptera insects (Culicidae, Glossinidae, Muscidae, Calliphoridae, Tephritidae, Simuliidae, Chironomidae, Tipulidae, Agromyzidae, Drosophilidae) are affected by strains of B. thuringiensis, but these are strains of var. israelensis, jegathesan, darmstadiensis, kyushensis, medellin, fukuokaensis, higo, and not the var we tested kurstaki (Valtierra-de-Luis et al., 2020).

As mentioned above, in addition to direct elimination due to exposure to biopesticides, the decline in the number of all these arthropods depends on the fact that most of them are predators. In fact, after processing, they lost their food source-phytophagous insects, which also died as a result of exposure to biological products, so the surviving individuals migrated in search of food to untreated areas. In addition, some of the drugs have a repellent smell.

At the control site, the number of indicator speciesboth arachnids and insects-varied within acceptable limits for garden bioceonosis.

Conclusion

Based on the results obtained, our goal for the study was achieved. The following conclusions were made.

From the results of our research and a review of the available international scientific data, it is clear that the bioinsecticide Greene Gold. 0.3% bv weight (azadirachtin) has a rather significant negative effect on non-target organisms-entomophagous insects and pollinators. Based on this, its use in protecting the apple orchard from harmful lepidoptera should be carefully evaluated. When using this drug in the organic production of agricultural products and integrated plant protection, a pause of at least 7 days should be maintained between the processing and the release of entomophagous insects so that the remnants of the drug do not have a negative effect on the beneficial arachno entomofauna. For this, special stepby-step schemes should be drawn up. The same is recommended during the mass summer of bees or the use of bumblebees and other artificially bred pollinators.

The use of Phytoverm [®] CE biopesticide, although it had a lower negative effect than azadirachtin, judging by the results of our experiments and the available data from foreign colleagues, should be applied the same approach as to the previous bio preparation.

Both Green Gold, 0.3% by weight, and Phytoverm ® CE are desirable to study in more detail in terms of their prolonged action, not only on entomophagous insects and pollinators but also on soil-forming agents, in the conditions of Kazakhstan. Moreover, in world practice, research in this direction is already actively conducted.

Bioinsecticides Entolek Planteco K (18) and Lepidocide (18) SC have a less significant negative effect on the fauna of entomophagous insects and pollinators and do not reduce the number of spiders as much as the two previous drugs. When choosing biologics for use against harmful lepidoptera in apple orchards in the south-east of Kazakhstan, it is advisable to focus on these bioinsecticides as having a more sparing effect for non-target arachno entomofauna.

Funding Information

The work was carried out within the framework of the AP 09259748 project "Development of technology for biological control of the apple moth *Laspeyresia pomonella L.* and lepidoptera pests of apple trees using entomophagous insects, pheromones and biologics" GF MES RK (Grant Financing of the Ministry of Education and Science of the Republic of Kazakhstan).

Author's Contributions

All authors contributed equally to this study.

Ethics

This article is original and contains unpublished material. The corresponding author confirms that all of the other authors have read and approved the manuscript and no ethical issues are involved.

References

- Agas'eva, I. S., Nefedova, M. V., Fedorenko, E. V., Mkrtchyan, A. O., Nastasii, A. S., & Ismailov, V. Y. (2019). Compatibility of entomophages with biological and biorational pesticides. *Sel'skokhozyaistvennaya Biologiya*, 54(1), 101-09. https://doi.org/10.15389/agrobiology.2019.1.101eng
- Akkoç, S., Karaca, İ., & Karaca, G. (2019). Effects of Some Entomopathogen Fungi on Apis mellifera L. and Bombus terrestris L. Süleyman Demirel Üniversitesi Fen Bilimleri Enstitüsü Dergisi, 23(2), 433-439. https://doi.org/10.19113/sdufenbed.477889
- Aljedani, D. M. (2017). Effects of abamectin and deltamethrin to the foragers honeybee workers of *Apis mellifera jemenatica* (Hymenoptera: Apidae) under laboratory conditions. *Saudi Journal of Biological Sciences*, 24(5), 1007-1015. https://doi.org/10.1016/j.sjbs.2016.12.007
- Allahvaisi, S., Hassani, M., & Heidari, B. (2021). Bioactivity of azadirachtin against *Scrobipalpa ocellatella* Boyd. (Lepidoptera: Gelechidae) on sugar beet. *Journal of Plant Protection Research*, 280-289. https://doi.org/10.24425/jppr.2021.137954
- Amaral, K. D., Gandra, L. C., de Oliveira, M. A., de Souza, D. J., & Della Lucia, T. (2019). Effect of azadirachtin on mortality and immune response of leafcutting ants. *Ecotoxicology*, 28(10), 1190-1197. https://doi.org/10.1007/s10646-019-02124-z
- Awasthi, N. S., Barkhade, U. P., Patil, S. R., & Lande, G. K. (2013). Comparative toxicity of some commonly used insecticides to cotton aphid and their safety to predatory coccinellids. *The Bioscan*, 8(3), 1007-1010.
- Banken, J.A.O. and J.D. Stark. 1998. Multiple routes of pesticide exposure and the risk of pesticides to biological controls: A study of neem and the seven-spot lady beetle, *Coccinella septempunctata* L. *Journal of Economic Entomology*, 91 (1): 1-6. https://doi.org/10.1093/jee/91.1.1
- Barbosa, W. F., De Meyer, L., Guedes, R. N. C., & Smagghe, G. (2015). Lethal and sublethal effects of azadirachtin on the bumblebee *Bombus terrestris* (Hymenoptera: Apidae). *Ecotoxicology*, 24(1), 130-142.

https://doi.org/10.1007/s10646-014-1365-9

- Bernardes, R. C., Barbosa, W. F., Martins, G. F., & Lima, M. A. P. (2018). The reduced-risk insecticide azadirachtin poses a toxicological hazard to stingless bee *Partamona helleri* (Friese, 1900) queens. *Chemosphere*, 201, 550-556. https://doi.org/10.1016/j.chemosphere.2018.03.030
- Dolzhenko, T. V., Belousova, M. E., & Shokhina, M. V. (2016). Evaluation of insecticides action on beneficial arthropods of garden. *Horticulture and Viticulture*, (6), 29-35. http://dx.doi.org/10.18454/vstisp.2016.6.3914

- Domatskaya, T. F., Domatskiy, A. N., Levchenko, M. A., & Silivanova, E. A. (2018). Acute contact toxicity of insecticidal baits on honeybees Apis mellifera: a laboratory study. *Ukrainian Journal of Ecology*, 8(1), 887-891.
- Dono, D., Y. Hidayat, T. Suganda, S. Hidayat and N.S. Widayani. 2020. The toxicity of neem (*Azadirachta indica*), citronella (*Cymbopogon nardus*), castor (*Ricinus communis*), and clove (*Syzygium aromaticum*) oil against *Spodoptera frugiferda*. Jurnal Cropsaver, 3 (1), 22-30.

https://doi.org/10.24198/cropsaver.v3i1.28324

- Drees, B. M., & Vinson, S. B. (1993). Fire Ants and Their Management. Bulletin/Texas Agricultural Extension Service; no. 1536.
- Eisenlohr, U., Gomange, A. L., Lenfant, C., & Sauphanor, B. (1992, June). Effects of NeemAzal-F on aphids and beneficial insects in peach orchards in France. In *I. Workshop*. Druck and Graphic.
- Erler, S., J.H. Eckert, M. Steinert and A.T. Alkassab. 2022. Impact of microorganisms and entomopathogenic nematodes used for plant protection on solitary and social bee pollinators: Host range, specificity, pathogenicity, toxicity, and effects of experimental parameters. Environmental Pollution, 302, 119051.

https://doi.org/10.1016/j.envpol.2022.119051

- EFSA. 2013. Guidance on the risk assessment of plant protection products on bees (*Apis mellifera, Bombus spp.* and solitary bees). European Food Safety Authority. *EFSA Journal*, 11 (7), 3295. https://doi.org/10.2903/j.efsa.2013.3295
- Evlakhova, A. A., & Shvetsova, O. I. (1965). Diseases of pest insects.
- Fernandez, N. J., Palanginan, E. L., Soon, L. G., & Bottrell, D. G. (1992). Impact of neem on non-target organisms. In IRRI-ADB [International Rice Research Institute-Asian Development Bank] Final Workshop on Botanical Pest Control, Los Banos, Laguna (Philippines), 28-31 Jul 1992. CRDI.
- Marohasy, J., & Forster, P. I. (1991). A taxonomic revision of *Cryptostegia* R. Br. (Asclepiadaceae: Periplocoideae). *Australian Systematic Botany*, 4(3), 571-577.
- Gogi, M. D., Syed, A. H., Atta, B., Sufyan, M., Arif, M. J., Arshad, M., ... & Liburd, O. E. (2021). Efficacy of biorational insecticides against *Bemisia tabaci* (Genn.) and their selectivity for its parasitoid Encarsia formosa Gahan on Bt cotton. *Scientific Reports*, 11(1), 1-12.

https://doi.org/10.1038/s41598-021-81585-x

Hadi, M. S., Taufiqurrahman, A. F., Choliq, F. A., Istiqomah, I., & Karindah, S. (2020). Pathogenicity of Entomophatogenic Fungi *Lecanicillium lecanii* Against Predator Insect Menochilus Sexmaculatus. *PLANTA TROPIKA: Jurnal Agrosains (Journal of Agro Science)*, 8(2), 63-68.

https://doi.org/10.18196/pt.2020.115.63-68

- Islam, T., & Das, G. (2017). Compatibility of selected biorational pesticides with the predatory arthropods in brinjal ecosystem. *Journal of the Bangladesh Agricultural University*, 15(2), 234-238. https://doi.org/10.3329/ibau.v15i2.35068
- Kaethner, M. (1990). Wirkung von Niemsamenprodukten auf die Reproduktionsfahigkeit und fitneb von. Leptinotarsa decemlineata.
- Kok, L. T., Lasota, J. A., McAvoy, T. J., & Dybas, R. A. (1996). Residual foliar toxicity of 4"-epi-methylamino-4"-deoxyavermectin B1 hydrochloride (MK-243) and selected commercial insecticides to adult hymenopterous parasites, *Pteromalus puparum* (Hymenoptera: Pteromalidae) and *Cotesia orobenae* (Hymenoptera: Braconidae). *Journal of Economic Entomology*, 89(1), 63-67.
 - https://doi.org/10.1093/jee/89.1.63
- Košulič, O., Vichitbandha, P., Pung, T., & Michalko, R. (2018). Lethal and sublethal effects of Embelia ribes and two commercial pesticides on a generalist predator. *Journal of Applied Entomology*, 142(4), 428-436.
- Lowery, D. T., & Isman, M. B. (1996). Inhibition of aphid (Homoptera: Aphididae) reproduction by neem seed oil and azadirachtin. *Journal of Economic Entomology*, *89*(3), 602-607.

https://doi.org/10.1093/JEE%2F89.3.602

- Mahefarisoa, K. L., Delso, N. S., Zaninotto, V., Colin, M. E., and Bonmatin, J. M. (2021). The threat of veterinary medicinal products and biocides on pollinators: A One Health perspective. *One Health*, *12*, 100237 https://doi.org/10.1016/j.onehlt.2021.100237
- Marletto, F., Patetta, A., & Manino, A. (2003). Laboratory assessment of pesticide toxicity to bumblebees. Bulletin of insectology, 56(1), 155-158. http://www.bulletinofinsectology.org/pdfarticles/vol56 -2003-155-158marletto.pdf
- May, E., Wilson, J., & Isaacs, R. (2015). Minimizing pesticide risk to bees in fruit crops. *Extension Bulletin Michigan State University-E3245*, 1-16. https://www.canr.msu.edu/uploads/236/68700/E-3245.pdf
- Mitchell, P. L., Gupta, R., Singh, A. K., & Kumar, P. (2004). Behavioral and developmental effects of neem extracts on *Clavigralla scutellaris* (*Hemiptera: Heteroptera: Coreidae*) and its egg parasitoid, *Gryon fulviventre* (*Hymenoptera: Scelionidae*). Journal of Economic Entomology, 97(3), 916-923. https://doi.org/10.1093/jee/97.3.916

- Mitina, G. V., Kozlova, E. G., & Pazyuk, I. M. (2018). Effect of biopreparation verticillin M based on the extract from entomopathogenic fungus Lecanicillium muscarium and its insecticidal metabolites on the entomophages in greenhouses. Plant Protection News, 2(96), 28. https://doi.org/10.31993/2308-6459-2018-2(96)-28-35
- Nawrocka, B. (2008). The influence of spinosad and azadirachtin on beneficial fauna naturally occurring on cabbage crops. Vegetable Crops Research Bulletin, 69, 115.

https://doi.org/10.2478/v10032-008-0026-z

- Oswald, S. (1989). Untersuchungen zur integrierten Bekämpfung der Kokoswanze Pseudotheraptus wayi Brown (Heteroptera: Coreidae) auf Sansibar (Doctoral dissertation, Justus Liebig-Universität Giessen).
- Presa-Parra, E., Llarena-Hernandez, C., Serna-Lagunes, R., Briones-Ruiz, G., Herrera-Solano, A., Nuñez-Pastrana, R., & Garcia-Martinez, M. A. (2021). Effects of Concentrations of Azadirachtin Oil on Mortality and Post-Exposure Time of Atta Leaf-Cutter Worker mexicana1 Ants. Southwestern Entomologist, 46(1), 83-94. https://doi.org/10.3958/059.046.0108
- Raguraman, S., & Kannan, M. (2014). Non-target effects of botanicals on beneficial arthropods with special reference to Azadirachta indica. Advances in Plant Biopesticides, 173-205.

https://doi.org/10.1007/978-81-322-2006-0

Román, C., Peris, M., Esteve, J., Tejerina, M., Cambray, J., Vilardell, P., & Planas, S. (2022). Pesticide dose adjustment in fruit and grapevine orchards by DOSA3D: Fundamentals of the system and on-farm validation. Science of the Total Environment, 808, 152158.

https://doi.org/10.1016/j.scitotenv.2021.152158.

- Schauer, M. (1985). Wirkung von Nieminhaltsstoffen auf Blattläuse und die Rübenblattwanze.
- Selvam, K. and T. Nalini. 2021. Toxicity of selected insecticides to the weaver ant, Oecophylla smaragdina fabricius (Hymenoptera: Formicidae). International Journal of Entomology Research, 6 (4), 1-5.
- Sentenská, L., Cometa, M., & Pekár, S. (2021). Effect of bioinsecticide residues and the presence of predatory cues on mating in a biocontrol spider. Chemosphere, 272, 129647.

https://doi.org/10.1016/j.chemosphere.2021.129647

Shinya, R., Watanabe, A., Aiuchi, D., Tani, M., Kuramochi, K., Kushida, A., & Koike, M. (2008). Potential of Verticillium lecanii (Lecanicillium spp.) hybrid strains as biological control agents for soybean cyst nematode: Is protoplast fusion an effective tool for development of plantparasitic nematode control agents. Japanese Journal of Nematology, 38 (1), 9-18.

https://doi.org/10.3725/jjn.38.9

- Singh, H., Swaminathan, R., & Hussain, T. (2010). Influence of certain plant products on the insect pollinators coriander. Journal of of Biopesticides, 3(Special Issue), 208.
- Solis, D. R., Fagundes, G. G., & Habib, M. E. (2004). Tolerância de gryon gallardoi, parasitóide de ovos de leptoglossus zonatus a tratamentos por óleo de sementes de azadirachta indica. Brazilian Journal of agriculture-Revista de Agricultura, 79(3), 328-334.https://doi.org/10.37856/bja.v79i3.1393
- Stansly, P. A., & Liu, T. X. (1997). Selectivity of insecticides to Encarsia pergandiella (Hymenoptera: Aphelinidae), an endoparasitoid of Bemisia argentifolii (Hemiptera: Aleyrodidae). Bulletin of Entomological Research, 87(5), 525-531. https://doi.org10.1017/S0007485300041390
- State Inspection Committee in the Agro-industrial complex of the Ministry of Agriculture of the Republic of Kazakhstan. 2020. List of pesticides authorized for production (formulation), import, storage, transportation, sale and use on the territory of the Republic of Kazakhstan for 2013-2022 (Supplement No. 7). Appendix 3 to the order of the Chairman of the State Inspection Committee in the Agro-industrial complex of the Ministry of Agriculture of the Republic of Kazakhstan. https://www.gov.kz/memleket/entities/agroindust/ documents/details/41094?lang=ru
- Statkevych. O., & Drozda. V. (2020). Eco-Geographical Components of Natural Population Variability of Ectoparasites Habrobracon hebetor (Say, 1836) (Hymenoptera, Braconidae). Türkiye Tarımsal Araştırmalar Dergisi, 7(3), 280-286. https://doi.org/10.19159/tutad.727226
- Steinigeweg, C., Alkassab, A. T., Beims, H., Eckert, J. H., Richter, D., & Pistorius, J. (2021). Assessment of the impacts of microbial plant protection products containing Bacillus thuringiensis on the survival of and larvae of the honeybee (Apis adults mellifera). Environmental Science and Pollution Research, 28(23), 29773-29780.

https://doi.org/10.1007/s11356-021-12446-3

- Temreshev, I. I., Esenbekova, P. A., Kenzhegaliev, Y. M., Sagitov, A. O., Muhamadiev, N. S., & Homziak, J. (2017). Diurnal insect pollinators of legume forage crops in Southeastern Kazakhstan. International Journal of Entomology Research, 2(2), 17-30.
- Temreshev, I. I., Esenbekova, P. A., & Sarsenbaeva, G. B. (2016). A new model of soil trap made of cheap, durable and affordable materials (a work of science) [Novaja model'pochvennoj lovushki iz deshevyh, prochnyh i dostupnyh materialov (proizvedenie nauki)]. Certificate of state registration of the copyright of the Republic of Kazakhstan [Svidetel'stvo o gosregistracii na ob# ekt avtorskogo prava Respubliki Kazahstan] N 2483 dated 11/23/2016, IS 006634.

- Temreshev, I. I., Kopzhasarov, B. K., Slyamova, N. D., Beknazarova, Z. B., & Darubayev, A. A. (2018a). First records of invasive pests Almond bud mite Acalitus phloeocoptes (Nalepa, 1890) (Acari, Trombidiformes, Eriophyidae) in Kazakhstan. Acta Biologica Sibirica, 4(4), 6. https://doi.org/10.14258/abs.444860
- Temreshev, I. I., Esenbekova, P. A., Sagitov, A. O., Mukhamadiev, N. S., Sarsenbaeva, G. B., Ageenko, A. V., & Homziak, J. (2018b). Evaluation of the effect of locally produced biological pesticide (AĸKøbelekTM) on biodiversity and abundance of beneficial insects in four forage crops in the Almaty region of Kazakhstan. *International Journal of Environment, Agriculture and Biotechnology, 3*(1), 239040.http://dx.doi.org/10.22161/ijeab/3.1.10
- Temreshev, I. I., Uspanov, A. M., Yeszhanov, A. B., Kenzhegaliev, A. M., Makezhanov, A. M., & Bolatbekova, B. B. (2019). About the results of laboratory tests of the biological drug Actharophyt on different species of arthropod pests. SERIÂ AGRARNYH NAUK, 45.

https://doi.org/10.32014/2019.2224-526x.59

- Temreshev, I. I., Makezhanov, A. M., Yeszhanov, A. B., & Tursynkulov, A. M. (2020). Preliminary Evaluation of the effectiveness of entomopathogenic Nematodes heterorabditis bacteriophora poinar, 1975, steinernema feltiae (filipjev, 1934) AND S. carpocapsae (WEISER, 1955) against the Click beetle crusader aeoloderma crucifer. *seriâ agrarnyh nauk*, 70.
- Valtierra-de-Luis, D., Villanueva, M., Berry, C., & Caballero, P. (2020). Potential for *Bacillus thuringiensis* and other bacterial toxins as biological control agents to combat dipteran pests of medical and agronomic importance. *Toxins*, 12(12), 773.

https://doi.org/10.3390/toxins12120773

van Dyke, M., Mullen, E., Wixted, D., & McArt, S. (2018). A pesticide decision-making guide to protect pollinators in tree fruit orchards. *Cornell University: New York, NY, USA*.

- Walker, J. T., Suckling, D. M., & Wearing, C. H. (2017). Past, present, and future of integrated control of apple pests: The New Zealand experience. Annual Review of Entomology, 62, 231-248. https://doi.org/10.1146/annurev-ento-031616-035626.
- Wei, D. A. I., Yao, L. I., Jun, Z. H. U., GE, L. Q., YANG, G. Q., & Fang, L. I. U. (2019). Selectivity and sublethal effects of some frequently-used biopesticides on the predator Cyrtorhinus lividipennis Reuter (Hemiptera: Miridae). *Journal of integrative agriculture*, 18(1), 124-133. https://doi.org/10.1016/S2095-3119%2817%2961845-8
- Winarsih, E. R., & Asri, M. T. (2020). The effectiveness of stored Spltmnpv on mortality and normality of Spodoptera litura. Exploration and Conservation of Biodiversity, 320.

https://connectjournals.com/02196.2020.16.141

- WHO. (1999). Bacillus thuringiensis Microbial Pest Control Agent. (Environmental health criteria; 217). 1. Bacillus thuringinesis-pathogenicity 2. Pest control, Biological-methods 3. Insecticides-chemistry 4. Environmental exposure 5. Occupational exposure I. Series. World Health Organization, Geneva. ISBN: 9241572175, pp: 108.
- Zenkova, A. A., Grizanova, E. V., Andreeva, I. V., Gerne, D. Y., Shatalova, E. I., Cvetcova, V. P., & Dubovskiy, I. M. (2020). Effect of fungus *Lecanicillium lecanii* and bacteria *Bacillus thuringiensis*, *Streptomyces avermitilis* on twospotted spider mite *Tetranychus urticae* (Acari: Tetranychidae) and predatory mite *Phytoseiulus persimilis* (Acari: Phytoseiidae). *Journal of Plant Protection Research*, 415-419.60 (4): 415-419. https://doi.org/10.24425/jppr.2020.134917
- Xavier, V. M., Picanço, M. C., Chediak, M., Júnior, P. A. S., Ramos, R. S., & Martins, J. C. (2015). Acute toxicity and sublethal effects of botanical insecticides to honey bees. *Journal of Insect Science*, 15(1).

https://doi.org/10.1016/S1049-9644(03)00098-7